

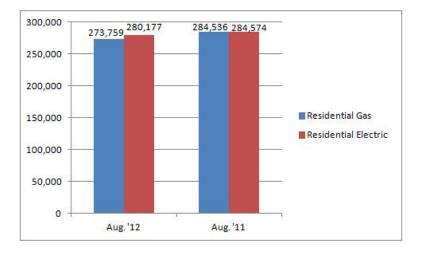
News Release

October 23, 2012 **Contact:** Sean Lynch, AHRI Communications Specialist **Phone:** 703.600.0371

AHRI Releases August 2012 U.S. Heating and Cooling Equipment Shipment Data

Residential Storage Water Heaters

U.S. shipments of residential gas storage water heaters for August 2012 decreased 3.8 percent, to 273,759 units, down from 284,536 units shipped in August 2011. Residential electric storage water heater shipments decreased 1.5 percent in August 2012, to 280,177 units, down from 284,574 units shipped in August 2011.



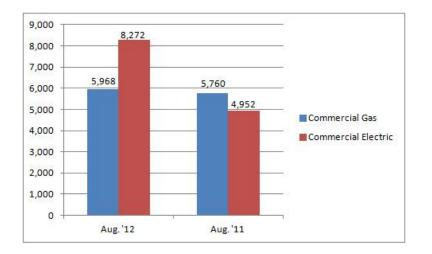
For the year-to-date, U.S. shipments of residential gas storage water heaters decreased .9 percent, to 2,578,638, compared to 2,602,563 units shipped during the same period in 2011. Residential electric storage water heater shipments increased .9 percent year-to-date, to 2,483,428 units, compared to 2,462,055 units shipped during the same period in 2011.

Year-to-Date

Storage Water Heaters	Aug. '12 YTD	Aug. '11 YTD	%Chg.
Residential Storage Gas	2,578,638	2,602,563	-0.9
Residential Storage Electric	2,483,428	2,462,055	+0.9

Commercial Storage Water Heaters

Commercial gas storage water heater shipments increased 3.6 percent in August 2012, to 5,968 units, up from 5,760 units shipped in August 2011. Commercial electric storage water heater shipments increased 67 percent in August 2012, to 8,272 units, up from 4,952 units shipped in August 2011.



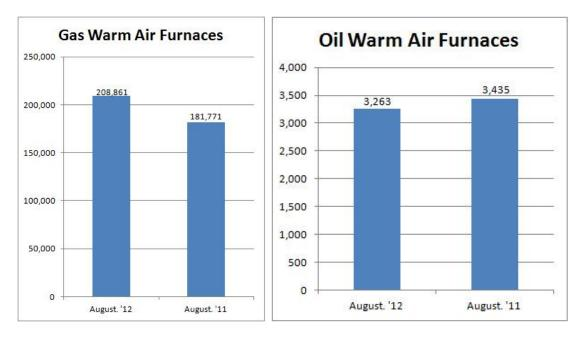
Year-to-date U.S. shipments of commercial gas storage water heaters decreased 2.2 percent, to 53,602 units, compared with 54,805 units shipped during the same period in 2011. Year-to-date commercial electric storage water heater shipments increased 15.3 percent to 46,473 units, up from 40,296 units shipped during the same period in 2011.

Year-to-Date

Storage Water Heaters	Aug. '12 YTD	Aug. '11 YTD	%Chg.
Commercial Storage Gas	53,602	54,805	-2.2
Commercial Storage Electric	46,473	40,296	+15.3

Warm Air Furnaces

U.S. shipments of gas warm air furnaces for August 2012 increased 14.9 percent, to 208,861 units, up from 181,771 units shipped in August 2011. Oil warm air furnace shipments decreased 5.0 percent, to 3,263 units in August 2012, down from 3,435 units shipped in August 2011.



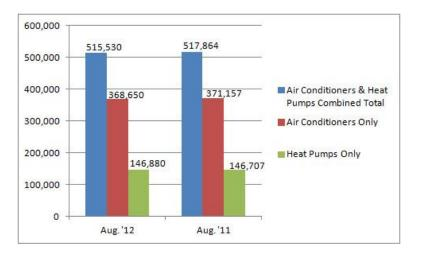
Year-to-date U.S. shipments of gas warm air furnaces increased 1.1 percent, to 1,327,733 units, compared with 1,313,610 units shipped during the same period in 2011. Year-to-date U.S. shipments of oil warm air furnaces decreased 30.7 percent to 17,567, compared with 25,352 units shipped during the same period in 2011.

Year-to-Date

	August. '12 YTD	August. '11 YTD	% Chg.
Gas Warm Air Furnaces	1,327,733	1,313,610	+1.1
Oil Warm Air Furnaces	17,567	25,352	-30.7

Central Air Conditioners and Air-Source Heat Pumps

U.S. shipments of central air conditioners and air-source heat pumps totaled 515,530 units in August 2012, down .5 percent from 517,864 units shipped in August 2011. U.S. shipments of air conditioners decreased .7 percent, to 368,650 units, down from 371,157 units shipped in August 2011. U.S. shipments of air-source heat pumps increased .1 percent, to 146,880 units, up from 146,707 units shipped in August 2011.



Year-to-date combined shipments of central air conditioners and air-source heat pumps increased .1 percent, to 4,368,522 units, up from 4,365,417 units shipped in August 2011. Year-to-date shipments of central air conditioners increased 3 percent, to 3,092,220 units, up from 3,003,013 units shipped during the same period in 2011. The year-to-date total for heat pump shipments decreased 6.3 percent, to 1,276,302 units, down from 1,362,404 units shipped during the same period in 2011.

Year-to-Date

	Aug. '12 YTD	Aug. '11 YTD	% Chg.
Air Conditioners & Heat Pumps	4,368,522	4,365,417	+.1
Air Conditioners Only	3,092,220	3,003,013	+3
Heat Pumps Only	1,276,302	1,362,404	-6.3

Size Description (000) BTUH	Total	% Change from 2011
Under 16.5	9,174	+18
16.5-21.9	36,021	+10
22-26.9	88,412	-1
27-32.9	73,076	-2
33-38.9	107,562	-4
39-43.9	44,724	-2
44-53.9	67,249	+0
54-64.9	62,113	-3
65-96.9	9,811	+17
97-134.9	7,759	+22
135-184.9	5,159	+14
185-249.9	2,001	+14
250-319.9	1,284	+21
320-379.9	336	+4
380-539.9	371	+16
540-639.9	220	-16
640 & Over	258	-8
TOTAL	515,530	0

U.S. Manufacturers' Shipments of Central Air Conditioners and Air-Source Heat Pumps

NOTE: Industry figures are estimates derived from the best available figures supplied by a sample of AHRI member companies and are subject to revision. Year-to-date figures are correct as issued.

About AHRI

The Air-Conditioning, Heating, and Refrigeration Institute (AHRI) is the trade association representing manufacturers of air conditioning, heating, and commercial refrigeration, and water heating equipment. An internationally recognized advocate for the industry, AHRI develops standards for and certifies the performance of many of these products. AHRI's 309 member companies manufacture quality, efficient, and innovative residential and commercial air conditioning, space heating, water heating, and commercial refrigeration equipment and components for sale in North America and around the world.

###