

News Release

April 12, 2013

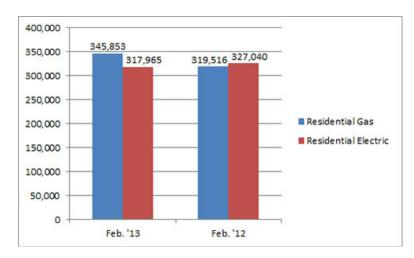
Contact: Sean Lynch, AHRI Communications Specialist

Phone: 703.600.0371

AHRI Releases February 2013 U.S. Heating and Cooling Equipment Shipment Data

Residential Storage Water Heaters

U.S. shipments of residential gas storage water heaters for February 2013 increased 8.2 percent, to 345,853 units, up from 319,516 units shipped in February 2012. Residential electric storage water heater shipments decreased 2.8 percent in February 2013, to 317,965 units, down from 327,040 units shipped in February 2012.



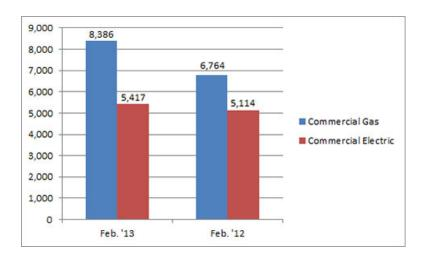
For the year-to-date, U.S. shipments of residential gas storage water heaters increased 9.5 percent, to 708,857, compared to 647,638 units shipped during the same period in 2012. Residential electric storage water heater shipments increased 3.7 percent year-to-date, to 655,076 units, compared to 631,569 units shipped during the same period in 2012.

Year-to-Date

Storage Water Heaters	Feb. '13 YTD	Feb. '12 YTD	%Chg.
Residential Storage Gas	708,857	647,638	+9.5
Residential Storage Electric	655,076	631,569	+3.7

Commercial Storage Water Heaters

Commercial gas storage water heater shipments increased 24 percent in February 2013, to 8,386 units, up from 6,764 units shipped in February 2012. Commercial electric storage water heater shipments increased 5.9 percent in February 2013, to 5,417 units, up from 5,144 units shipped in February 2012.



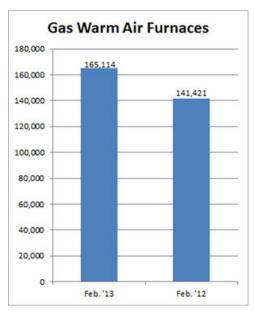
Year-to-date U.S. shipments of commercial gas storage water heaters increased 29.2 percent, to 16,668 units, compared with 12,897 units shipped during the same period in 2012. Year-to-date commercial electric storage water heater shipments increased 9.3 percent to 10,666 units, up from 9,755 units shipped during the same period in 2012.

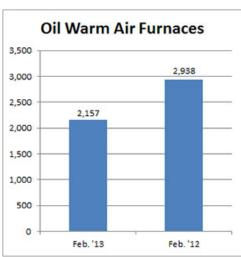
Year-to-Date

Storage Water Heaters	Feb. '13 YTD	Feb. '12 YTD	%Chg.
Commercial Storage Gas	16,668	12,897	+29.2
Commercial Storage Electric	10,666	9,755	+9.3

Warm Air Furnaces

U.S. shipments of gas warm air furnaces for February 2013 increased 16.8 percent, to 165,114 units, up from 141,421 units shipped in February 2012. Oil warm air furnace shipments decreased 26.6 percent, to 2,157 units in February 2013, down from 2,938 units shipped in February 2012.





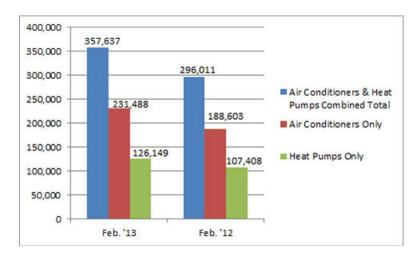
Year-to-date U.S. shipments of gas warm air furnaces increased 25.8 percent, to 342,239 units, compared with 272,019 units shipped during the same period in 2012. Year-to-date U.S. shipments of oil warm air furnaces decreased 13.7 percent to 5,055, compared with 5,855 units shipped during the same period in 2012.

Year-to-Date

	Feb. '13 YTD	Feb. '12 YTD	% Chg.
Gas Warm Air Furnaces	342,239	272,019	+25.8
Oil Warm Air Furnaces	5,055	5,855	-13.7

Central Air Conditioners and Air-Source Heat Pumps

U.S. shipments of central air conditioners and air-source heat pumps totaled 357,637 units in February 2013, up 20.8 percent from 296,011 units shipped in February 2012. U.S. shipments of air conditioners increased 22.7 percent, to 231,488 units, up from 188,603 units shipped in February 2012. U.S. shipments of air-source heat pumps increased 17.4 percent, to 126,149 units, up from 107,408 units shipped in February 2012.



Year-to-date combined shipments of central air conditioners and air-source heat pumps increased 19.2 percent, to 658,813 units, up from 552,697 units shipped in February 2012. Year-to-date shipments of central air conditioners increased 19.8 percent, to 410,980 units, up from 342,970 units shipped during the same period in 2012. The year-to-date total for heat pump shipments increased 18.2 percent, to 247,833 units, up from 209,727 units shipped during the same period in 2012.

Year-to-Date

	Feb. '13 YTD	Feb. '12 YTD	% Chg.
Air Conditioners & Heat Pumps	658,813	552,697	+19.2
Air Conditioners Only	410,980	342,970	+19.8
Heat Pumps Only	247,833	209,727	+18.2

Size Description (000) BTUH	Total	% Change from 2011
Under 16.5	10,993	+10
16.5-21.9	31,694	+20
22-26.9	71,278	+26
27-32.9	55,170	+24
33-38.9	72,177	+17
39-43.9	27,344	+24
44-53.9	38,115	+22
54-64.9	34,045	+20
65-96.9	6,728	+19
97-134.9	5,141	+13
135-184.9	2,716	+1
185-249.9	977	-5
250-319.9	545	-17
320-379.9	225	+23
380-539.9	201	+12
540-639.9	141	+4
640 & Over	207	-19
TOTAL	357,637	+21

NOTE: Industry figures are estimates derived from the best available figures supplied by a sample of AHRI member companies and are subject to revision. Year-to-date figures are correct as issued.

About AHRI

The Air-Conditioning, Heating, and Refrigeration Institute (AHRI) is the trade association representing manufacturers of air conditioning, heating, and commercial refrigeration, and water heating equipment. An internationally recognized advocate for the industry, AHRI develops standards for and certifies the performance of many of these products. AHRI's 309 member companies manufacture quality, efficient, and innovative residential and commercial air conditioning, space heating, water heating, and commercial refrigeration equipment and components for sale in North America and around the world.

###