

2111 Wilson Boulevard Suite 500 Arlington VA 22201-3001 USA Phone 703 524 8800 | Fax 703 562 1942 www.ahrinet.org

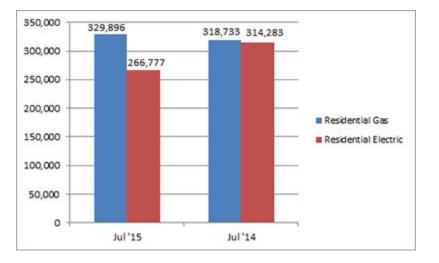
we make life better™

September 11, 2015 Contact: <u>Nicole Snyder</u>, AHRI Communications Specialist Phone: 703.600.0310

AHRI Releases July 2015 U.S. Heating and Cooling Equipment Shipment Data

Residential Storage Water Heaters

U.S. shipments of residential gas storage water heaters for July 2015 increased 3.5 percent, to 329,896 units, up from 318,733 units shipped in July 2014. Residential electric storage water heater shipments decreased 15.1 percent in July 2015 to 266,777 units, down from 314,283 units shipped in July 2014.



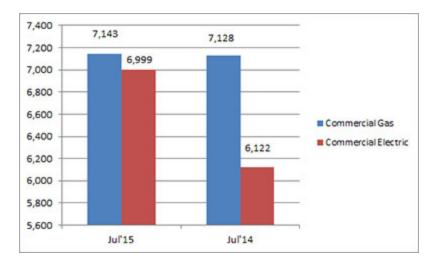
For the year-to-date, U.S. shipments of residential gas storage water heaters increased 7.4 percent, to 2,783,727, compared to 2,591,340 units shipped during the same period in 2014. Residential electric storage water heater shipments increased 4.2 percent year-to-date, to 2,579,986 units, compared to 2,474,912 units shipped during the same period in 2014.

Year-to-Date

Storage Water Heaters	Jul '15 YTD	Jul '14 YTD	%Chg.	
Residential Storage Gas	2,783,727	2,591,340	+7.4	
Residential Storage Electric	2,579,986	2,474,912	+4.2	

Commercial Storage Water Heaters

Commercial gas storage water heater shipments increased 0.2 percent in July 2015 to 7,143 units, up from 7,128 units shipped in July 2014. Commercial electric storage water heater shipments increased 14.3 percent in July 2015 to 6,999 units, up from 6,122 units shipped in July 2014.



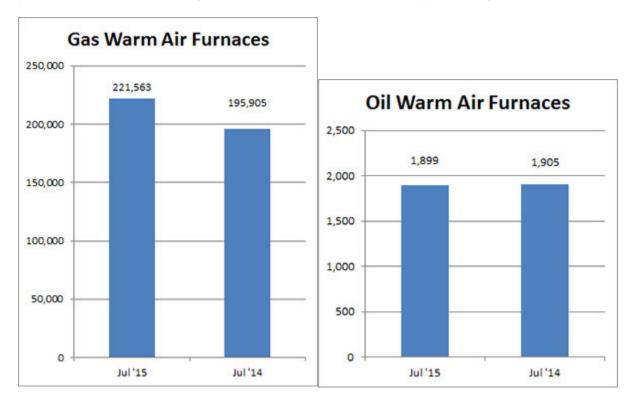
Year-to-date U.S. shipments of commercial gas storage water heaters increased 5.7 percent, to 60,071 units, compared with 56,841 units shipped during the same period in 2014. Year-to-date commercial electric storage water heater shipments increased 13.3 percent to 49,732 units, up from 43,901 units shipped during the same period in 2014.

Year-to-Date	
Storage Water Heaters	Jul'15 YTD
and the second	

Storage Water Heaters	Jul'15 YTD	Jul'14 YTD	%Chg.	
Commercial Storage Gas	60,071	56,841	+5.7	
Commercial Storage Electric	49,732	43,901	+13.3	

Warm Air Furnaces

U.S. shipments of gas warm air furnaces for July 2015 increased 13.1 percent to 221,563 units, up from 195,905 units shipped in July 2014. Oil warm air furnace shipments decreased 0.3 percent to 1,899 units in July 2015, down from 1,905 units shipped in July 2014.



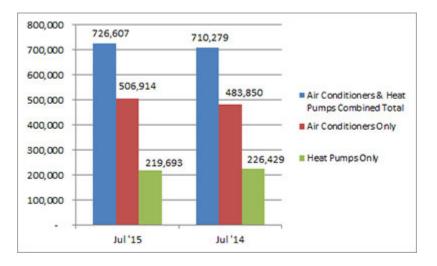
Year-to-date U.S. shipments of gas warm air furnaces increased 1.2 percent to 1,442,979 units, compared with 1,426,426 units shipped during the same period in 2014. Year-to-date U.S. shipments of oil warm air furnaces increased 12.4 percent to 16,007, compared with 14,237 units shipped during the same period in 2014.

Year-to-Date

	Jul '15 YTD	Jul '14 YTD	% Chg.	
Gas Warm Air Furnaces	1,442,979	1,426,426	+1.2	
Oil Warm Air Furnaces	16,007	14,237	+12.4	

Central Air Conditioners and Air-Source Heat Pumps

U.S. shipments of central air conditioners and air-source heat pumps totaled 726,607 units in July 2015, up 2.3 percent from 710,279 units shipped in July 2014. U.S. shipments of air conditioners increased 4.8 percent to 506,914 units, up from 483,850 units shipped in July 2014. U.S. shipments of air-source heat pumps decreased 3.0 percent to 219,693 units, down from 226,429 units shipped in July 2014.



Year-to-date combined shipments of central air conditioners and air-source heat pumps increased 2.3 percent, to 4,647,076 units, up from 4,541,415 units shipped in July 2014. Year-to-date shipments of central air conditioners increased 2.6 percent to 3,095,315 units, up from 3,016,398 units shipped during the same period in 2014. The year-to-date total for heat pump shipments increased 1.8 percent to 1,551,761 units, up from 1,525,017 units shipped during the same period in 2014.

Year-to-Date

	Jul '15 YTD	Jul '14 YTD	% Chg.	
Air Conditioners & Heat Pumps	4,647,076	4,541,415	+2.3	
Air Conditioners Only	3,095,315	3,016,398	+2.6	
Heat Pumps Only	1,551,761	1,525,017	+1.8	

U.S. Manufacturers' Shipments of Central Air Conditioners and Air-Source Heat Pumps

Month		Year-to-L	Year-to-Date		
Size Description (000) BTUH	Total	% Change from 2015	Size Description (000) BTUH	Total	% Change from 2015
Under 16.5	19,431	+6	Under 16.5	145,458	+14
16.5-21.9	76,868	+47	16.5-21.9	500,341	+36
22-26.9	125,274	-7	22-26.9	886,657	0
27-32.9	108,824	-2	27-32.9	724,407	-1
33-38.9	150,104	0	33-38.9	934,986	-2
39-43.9	57,356	+2	39-43.9	355,715	-2
44-53.9	84,443	+2	44-53.9	507,395	0
54-64.9	74,016	0	54-64.9	425,738	-3
65-96.9	11,255	+9	65-96.9	63,962	+7
97-134.9	8,438	+4	97-134.9	45,884	+1
135-184.9	5,646	+7	135-184.9	29,581	+2
185-249.9	2,268	-1	185-249.9	12,251	-6
250-319.9	1,361	+3	250-319.9	6,838	-7
320-379.9	355	+7	320-379.9	1,982	-7
380-539.9	397	+4	380-539.9	2,138	+3
540-639.9	229	-25	540-639.9	1,445	-3
640 & Over	342	-8	640 & Over	2,298	+1
TOTAL	726,607	+2	TOTAL	4,647,076	+2

BTUHs of 64.9 and below are for residential units; 65.0 and above for commercial.

NOTE: A shipment is defined as when a unit transfers ownership; a consignment is not a transfer of ownership. Industry data is aggregated from the information supplied by AHRI member companies that participate in the statistics program and July be subject to revision. Published year-to-date data is inclusive of all revisions. No other AHRI data (e.g., by state or region) is available to the general public other than that published. AHRI does not conduct any market forecasting and is not qualified to discuss market trends. For previous monthly shipment releases and historical data, please see http://www.ahrinet.org/statistics.

###

About AHRI

The Air-Conditioning, Heating, and Refrigeration Institute (AHRI) is the trade association representing manufacturers of air conditioning, heating, and commercial refrigeration, and water heating equipment. An internationally recognized advocate for the industry, AHRI develops standards for and certifies the performance of many of these products. AHRI's 300+ member companies manufacture quality, efficient, and innovative residential and commercial air conditioning, space heating, water heating, and commercial refrigeration equipment and components for sale in North America and around the world.