

we make life better™

August 3, 2018

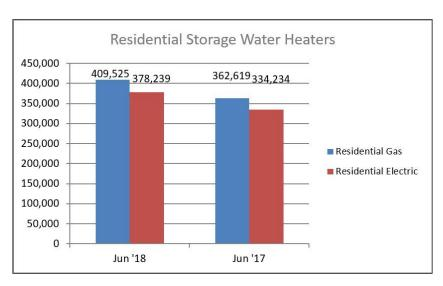
Contact: Adam Carey, Communications Coordinator

Phone: 703.600.0310

AHRI Releases June 2018 U.S. Heating and Cooling Equipment Shipment Data

Residential Storage Water Heaters

U.S. shipments of residential gas storage water heaters for June 2018 increased 12.9 percent, to 409,525 units, up from 362,619 units shipped in June 2017. Residential electric storage water heater shipments increased 13.2 percent in June 2018 to 378,239 units, up from 334,234 units shipped in June 2017.

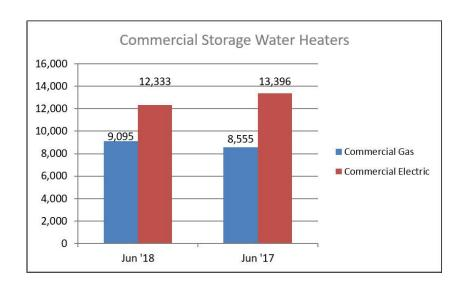


Year-to-date U.S. shipments of residential gas storage water heaters increased 8.1 percent, to 2,410,935, compared to 2,231,051 shipped during that same period in 2017. Residential electric storage water heater shipments increased 6.3 percent year-to-date, to 2,222,875 units, compared to 2,091,748 shipped during the same period in 2017.

Year-to-Date			
Storage Water Heaters	Jun '18 YTD	Jun '17 YTD	%CHG.
Residential Storage Gas	2,410,935	2,231,051	+8.1
Residential Storage Electric	2,222,875	2,091,748	+6.3

Commercial Storage Water Heaters

Commercial gas storage water heater shipments increased 6.3 percent in June 2018, to 9,095 units, up from 8,555 units shipped in June 2017. Commercial electric storage water heater shipments decreased 7.9 percent in June 2018, to 12,333 units, down from 13,396 units shipped in June 2017.

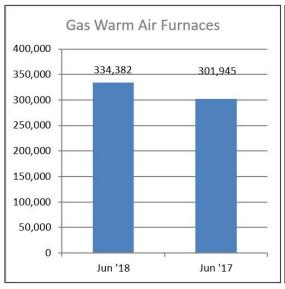


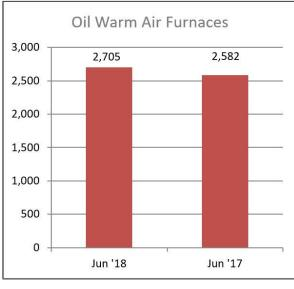
Year-to-date U.S. shipments of commercial gas storage water heaters increased 5.2 percent, to 51,812 units, compared with 49,245 units shipped during the same period in 2017. Year-to-date commercial electric storage water heater shipments increased 0.8 percent, to 72,516 units, up from 71,948 units shipped during the same period in 2017.

Year-to-Date			
	Jun '18 YTD	Jun '17 YTD	%Chg.
Commercial Storage Gas	51,812	49,245	+5.2
Commercial Storage Electric	72,516	71,948	+0.8

Warm Air Furnaces

U.S. shipments of gas warm air furnaces for June 2018 increased 10.7 percent, to 334,382 units, up from 301,945 units shipped in June 2017. Oil warm air furnace shipments increased 4.8 percent, to 2,705 units in June 2018, up from 2,582 units shipped in June 2017.



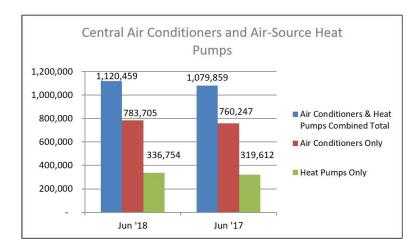


Year-to-date U.S. shipments of gas warm air furnaces increased 11.7 percent, to 1,582,341 units, compared with 1,417,209 units shipped during the same period in 2017. Year-to-date U.S. shipments of oil warm air furnaces increased 9.1 percent, to 14,195 units, compared with 13,016 units shipped during the same period in 2017.

Year-to-Date			
	Jun '18 YTD	Jun '17 YTD	% Chg.
Gas Warm Air Furnaces	1,582,341	1,417,209	+11.7
Oil Warm Air Furnaces	14,195	13,016	+9.1

Central Air Conditioners and Air-Source Heat Pumps

U.S. shipments of central air conditioners and air-source heat pumps totaled 1,120,459 units in June 2018, up 3.8 percent from 1,079,859 units shipped in June 2017. U.S. shipments of air conditioners increased 3.1 percent, to 783,705 units, up from 760,247 units shipped in June 2017. U.S. shipments of air-source heat pumps increased 5.4 percent, to 336,754 units, up from 319,612 units shipped in June 2017.



Year-to-date combined shipments of central air conditioners and air-source heat pumps increased 6.1 percent, to 4,654,900, up from 4,386,386 units shipped in June 2017. Year-to-date shipments of central air conditioners increased 4 percent, to 3,049,440 units, up from 2,932,294 units shipped during the same period in 2017. The year-to-date total for heat pump shipments increased 10.4 percent, to 1,605,460, up from 1,454,092 units shipped during the same period in 2017.

Year-to-Date			
	Jun '18 YTD	Jun '17 YTD	% Chg.
Air Conditioners & Heat Pumps	4,654,900	4,386,386	+6.1
Air Conditioners Only	3,049,440	2,932,294	+4.0
Heat Pumps Only	1,605,460	1,454,092	+10.4

U.S. Manufacturers' Shipments of Central Air Conditioners and Air-Source Heat Pumps

Month			
Size Description (000) BTUH	Total	% Change from 2017	
Under 16.5	27,309	+5	
16.5-21.9	80,238	-32	
22-26.9	216,478	+6	
27-32.9	185,256	+5	
33-38.9	248,104	+10	
39-43.9	91,259	+13	
44-53.9	132,607	+10	
54-64.9	103,104	+9	
65-96.9	12,574	+8	
97-134.9	10,105	+11	
135-184.9	6,843	+7	
185-249.9	3,014	+10	
250-319.9	1,806	-0	
320-379.9	461	+0	
380-539.9	445	-8	
540-639.9	369	+12	
640-799.9	149	-15	
800.0-899.9	68	-27	
900.0-999.9	115	+17	
1,000.0-1,199.9	71	+42	
1,200.0 & Over	84	+9	
TOTAL	1,120,459	+4	

YTD		
Size Description (000) BTUH	Total	% Change from 2017
Under 16.5	137,075	+10
16.5-21.9	376,844	-28
22-26.9	906,039	+9
27-32.9	755,380	+11
33-38.9	1,006,745	+13
39-43.9	371,399	+13
44-53.9	536,871	+14
54-64.9	412,167	+9
65-96.9	54,264	-0
97-134.9	41,569	-0
135-184.9	28,114	+2
185-249.9	12,347	+0
250-319.9	7,969	-3
320-379.9	2,071	-0
380-539.9	2,003	-12
540-639.9	1,755	+5
640 & Over	688	-3
800.0-899.9	379	+8
900.0-999.9	463	+21
1,000.0-1,199.9	269	+24
1,200.0 & Over	489	+7
TOTAL	4,654,900	+6

BTUHs of 64.9 and below are for residential units; 65.0 and above for commercial.

NOTE: A shipment is defined as when a unit transfers ownership; a consignment is not a transfer of ownership. Industry data is aggregated from the information supplied by AHRI member companies that participate in the statistics program and can be subject to revision. Published year-to-date data is inclusive of all revisions. No other AHRI data (e.g., by state or region) is available to the general public other than that published. AHRI does not conduct any market forecasting and is not qualified to discuss market trends. For previous monthly shipment releases and historical data, please see http://www.ahrinet.org/statistics.

###

About AHRI

The Air-Conditioning, Heating, and Refrigeration Institute (AHRI) is the trade association representing manufacturers of air conditioning, heating, and commercial refrigeration, and water heating equipment. An internationally recognized advocate for the industry, AHRI develops standards for and certifies the performance of many of these products. AHRI's 300+ member companies manufacture quality, efficient, and innovative residential and commercial air conditioning, space heating, water heating, and commercial refrigeration equipment and components for sale in North America and around the world.