

News Release

December 11, 2012

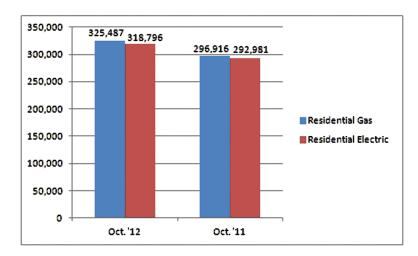
Contact: Sean Lynch, AHRI Communications Specialist

Phone: 703.600.0371

AHRI Releases October 2012 U.S. Heating and Cooling Equipment Shipment Data

Residential Storage Water Heaters

U.S. shipments of residential gas storage water heaters for October 2012 increased 9.6 percent, to 325,487 units, up from 296,916 units shipped in October 2011. Residential electric storage water heater shipments increased 8.8 percent in October 2012, to 318,796 units, up from 292,981 units shipped in October 2011.



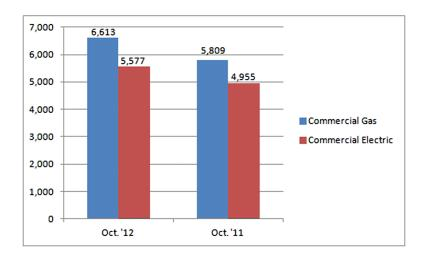
For the year-to-date, U.S. shipments of residential gas storage water heaters decreased 2.1 percent, to 3,186,460, compared to 3,256,173 units shipped during the same period in 2011. Residential electric storage water heater shipments decreased .1 percent year-to-date, to 3,077,316 units, compared to 3,080,205 units shipped during the same period in 2011.

Year-to-Date

Storage Water Heaters	Oct. '12 YTD	Oct. '11 YTD	%Chg.
Residential Storage Gas	3,186,460	3,256,173	-2.1
Residential Storage Electric	3,077,316	3,080,205	-0.1

Commercial Storage Water Heaters

Commercial gas storage water heater shipments increased 13.8 percent in October 2012, to 6,613 units, up from 5,809 units shipped in October 2011. Commercial electric storage water heater shipments increased 12.6 percent in October 2012, to 5,577 units, up from 4,955 units shipped in October 2011.



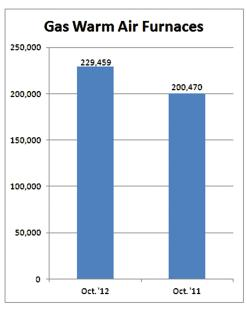
Year-to-date U.S. shipments of commercial gas storage water heaters decreased .8 percent, to 66,374 units, compared with 66,882 units shipped during the same period in 2011. Year-to-date commercial electric storage water heater shipments increased 14.1 percent to 57,453 units, up from 50,353 units shipped during the same period in 2011.

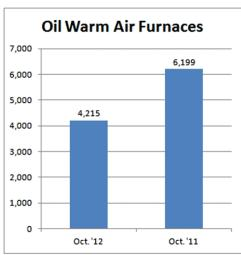
Year-to-Date

Storage Water Heaters	Oct. '12 YTD	Oct. '11 YTD	%Chg.
Commercial Storage Gas	66,374	66,882	-0.8
Commercial Storage Electric	57,453	50,353	+14.1

Warm Air Furnaces

U.S. shipments of gas warm air furnaces for October 2012 increased 14.5 percent, to 229,459 units, up from 200,470 units shipped in October 2011. Oil warm air furnace shipments decreased 32 percent, to 4,215 units in October 2012, down from 6,199 units shipped in October 2011.





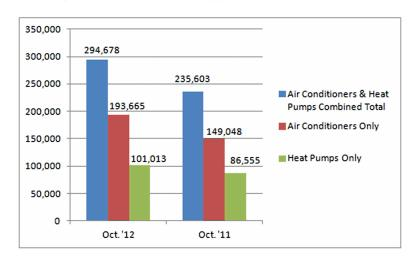
Year-to-date U.S. shipments of gas warm air furnaces increased .8 percent, to 1,787,264 units, compared with 1,772,227 units shipped during the same period in 2011. Year-to-date U.S. shipments of oil warm air furnaces decreased 27.9 percent to 27,567, compared with 38,217 units shipped during the same period in 2011.

Year-to-Date

	Oct. '12 YTD	Oct. '11 YTD	% Chg.
Gas Warm Air Furnaces	1,787,264	1,772,227	+0.8
Oil Warm Air Furnaces	27,567	38,217	-27.9

Central Air Conditioners and Air-Source Heat Pumps

U.S. shipments of central air conditioners and air-source heat pumps totaled 294,678 units in October 2012, up 25.1 percent from 235,603 units shipped in October 2011. U.S. shipments of air conditioners increased 29.9 percent, to 193,665 units, up from 149,048 units shipped in October 2011. U.S. shipments of air-source heat pumps increased 16.7 percent, to 101,013 units, up from 86,555 units shipped in October 2011.



Year-to-date combined shipments of central air conditioners and air-source heat pumps increased .3 percent, to 5,019,006 units, up from 5,005,004 units shipped in October 2011. Year-to-date shipments of central air conditioners increased 2.9 percent, to 3,526,655 units, up from 3,425,467 units shipped during the same period in 2011. The year-to-date total for heat pump shipments decreased 5.5 percent, to 1,492,351 units, down from 1,579,537 units shipped during the same period in 2011.

Year-to-Date

	Oct. '12 YTD	Oct. '11 YTD	% Chg.
Air Conditioners & Heat Pumps	5,019,006	5,005,004	+.3
Air Conditioners Only	3,526,655	3,425,467	+2.9
Heat Pumps Only	1,492,351	1,579,537	-5.5

Size Description (000) BTUH	Total	% Change from 2011
Under 16.5	6,313	+20
16.5-21.9	26,569	+50
22-26.9	55,733	+29
27-32.9	43,111	+29
33-38.9	59,046	+21
39-43.9	22,320	+19
44-53.9	33,010	+18
54-64.9	31,664	+22
65-96.9	5,907	+15
97-134.9	4,530	+13
135-184.9	3,104	+7
185-249.9	1,495	+24
250-319.9	871	+33
320-379.9	273	+21
380-539.9	271	+21
540-639.9	181	+52
640 & Over	280	+23
TOTAL	294,678	+25

NOTE: Industry figures are estimates derived from the best available figures supplied by a sample of AHRI member companies and are subject to revision. Year-to-date figures are correct as issued.

About AHRI

The Air-Conditioning, Heating, and Refrigeration Institute (AHRI) is the trade association representing manufacturers of air conditioning, heating, and commercial refrigeration, and water heating equipment. An internationally recognized advocate for the industry, AHRI develops standards for and certifies the performance of many of these products. AHRI's 309 member companies manufacture quality, efficient, and innovative residential and commercial air conditioning, space heating, water heating, and commercial refrigeration equipment and components for sale in North America and around the world.

###