2111 Wilson Boulevard Suite 500 Arlington VA 22201-3001 USA Phone 703 524 8800 | Fax 703 562 1942 www.ahrinet.org

we make life better"

November 14, 2014

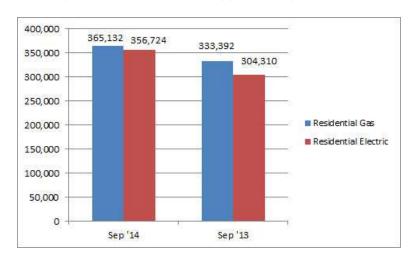
Contact: Nicole Snyder, AHRI Communications Specialist

Phone: 703.600.0310

AHRI Releases September 2014 U.S. Heating and Cooling Equipment Shipment Data

Residential Storage Water Heaters

U.S. shipments of residential gas storage water heaters for September 2014 increased 9.5 percent, to 365,132 units, up from 333,392 units shipped in September 2013. Residential electric storage water heater shipments increased 17.2 percent in September 2014, to 356,724 units, up from 304,310 units shipped in September 2013.



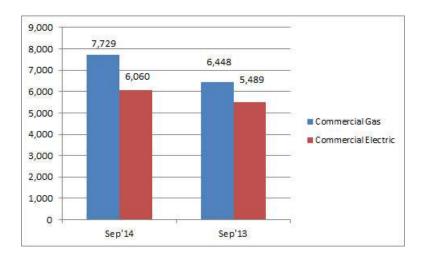
For the year-to-date, U.S. shipments of residential gas storage water heaters increased 3.5 percent, to 3,279,008, compared to 3,169,378 units shipped during the same period in 2013. Residential electric storage water heater shipments increased 5.4 percent year-to-date, to 3,130,659 units, compared to 2,970,038 units shipped during the same period in 2013.

Year-to-Date

Storage Water Heaters	Sep '14 YTD	Sep '13 YTD	%Chg.
Residential Storage Gas	3,279,008	3,169,378	+3.5
Residential Storage Electric	3,130,659	2,970,038	+5.4

Commercial Storage Water Heaters

Commercial gas storage water heater shipments increased 19.9 percent in September 2014, to 7,729 units, up from 6,448 units shipped in September 2013. Commercial electric storage water heater shipments increased 10.4 percent in September 2014, to 6,060 units, up from 5,489 units shipped in September 2013.



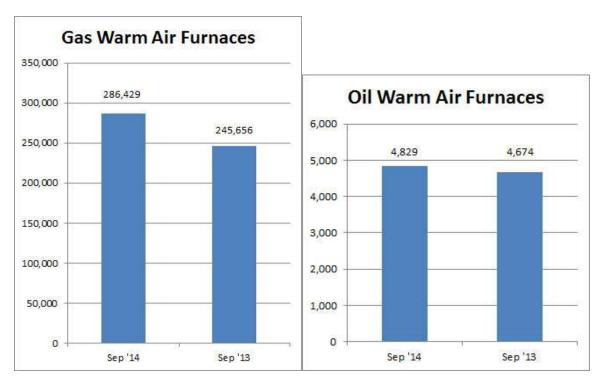
Year-to-date U.S. shipments of commercial gas storage water heaters increased 5.9 percent, to 71,375 units, compared with 67,408 units shipped during the same period in 2013. Year-to-date commercial electric storage water heater shipments increased 7.9 percent to 55,478 units, up from 51,437 units shipped during the same period in 2013.

Year-to-Date

Storage Water Heaters	Sep'14 YTD	Sep'13 YTD	%Chg.
Commercial Storage Gas	71,375	67,408	+5.9
Commercial Storage Electric	55,478	51,437	+7.9

Warm Air Furnaces

U.S. shipments of gas warm air furnaces for September 2014 increased 16.6 percent, to 286,429 units, up from 245,656 units shipped in September 2013. Oil warm air furnace shipments increased 3.3 percent, to 4,829 units in September 2014, up from 4,674 units shipped in September 2013.



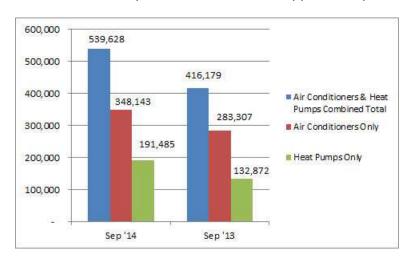
Year-to-date U.S. shipments of gas warm air furnaces increased 4.9 percent, to 1,918,179 units, compared with 1,829,082 units shipped during the same period in 2013. Year-to-date U.S. shipments of oil warm air furnaces increased 5.9 percent to 21,879, compared with 20,657 units shipped during the same period in 2013.

Year-to-Date

	Sep '14 YTD	Sep '13 YTD	% Chg.
Gas Warm Air Furnaces	1,918,179	1,829,082	+4.9
Oil Warm Air Furnaces	21,879	20,657	+5.9

Central Air Conditioners and Air-Source Heat Pumps

U.S. shipments of central air conditioners and air-source heat pumps totaled 539,628 units in September 2014, up 29.7 percent from 416,179 units shipped in September 2013. U.S. shipments of air conditioners increased 22.9 percent, to 348,143 units, up from 283,307 units shipped in September 2013. U.S. shipments of air-source heat pumps increased 44.1 percent, to 191,485 units, up from 132,872 units shipped in September 2013.



Year-to-date combined shipments of central air conditioners and air-source heat pumps increased 8.2 percent, to 5,599,693 units, up from 5,176,909 units shipped in September 2013. Year-to-date shipments of central air conditioners increased 4.2 percent, to 3,713,244 units, up from 3,563,835 units shipped during the same period in 2013. The year-to-date total for heat pump shipments increased 16.9 percent, to 1,886,449 units, up from 1,613,074 units shipped during the same period in 2013.

Year-to-Date

	Sep '14 YTD	Sep '13 YTD	% Chg.
Air Conditioners & Heat Pumps	5,599,693	5,176,909	+8.2
Air Conditioners Only	3,713,244	3,563,835	+4.2
Heat Pumps Only	1,886,449	1,613,074	+16.9

U.S. Manufacturers' Shipments of Central Air Conditioners and Air-Source Heat Pumps

Month

Year-to-Date

Size Description (000) BTUH	Total	% Change from 2013
Under 16.5	12,813	+11
16.5-21.9	48,180	+52
22-26.9	101,972	+36
27-32.9	81,860	+35
33-38.9	109,966	+29
39-43.9	43,394	+29
44-53.9	61,272	+22
54-64.9	55,978	+19
65-96.9	8,610	+16
97-134.9	6,737	+14
135-184.9	4,487	+11
185-249.9	2,039	+17
250-319.9	1,125	+11
320-379.9	291	-3
380-539.9	362	+20
540-639.9	222	+16
640 & Over	320	+10
TOTAL	539,628	+30

Size Description (000) BTUH	Total	% Change from 2013
Under 16.5	152,441	+17
16.5-21.9	457,865	+12
22-26.9	1,081,869	+9
27-32.9	887,279	+8
33-38.9	1,170,946	+7
39-43.9	449,631	+6
44-53.9	631,957	+7
54-64.9	553,676	+6
65-96.9	78,419	+7
97-134.9	60,001	+6
135-184.9	38,489	+10
185-249.9	17,041	+10
250-319.9	9,608	+17
320-379.9	2,747	+2
380-539.9	2,832	+13
540-639.9	1,959	+7
640 & Over	2,933	+15
TOTAL	5,599,693	+8

NOTE: Industry figures are estimates derived from the best available figures supplied by a sample of AHRI member companies and are subject to revision. Year-to-date figures are correct as issued.

###

About AHRI

The Air-Conditioning, Heating, and Refrigeration Institute (AHRI) is the trade association representing manufacturers of air conditioning, heating, and commercial refrigeration, and water heating equipment. An internationally recognized advocate for the industry, AHRI develops standards for and certifies the performance of many of these products. AHRI's 300+ member companies manufacture quality, efficient, and innovative residential and commercial air conditioning, space heating, water heating, and commercial refrigeration equipment and components for sale in North America and around the world.